

CONTENT


- 1.The Basics 1.1. Expansion And Retracement 1.2. Fibonacci Retracement 1.3. Break In Market Structure 1.4. Range High and Range Low 1.5. Failure Swing (SMS) 5. Daily Range Price Action 5.1. Sessions 5.2. Asian Session 5.3. London Session 5.4. New York Session 5.5. Accumulation, Manipulation And Distribution 5.5. Accumulation, Manipulat 6. Powerful Setups 6.1. Turtle Soup 6.2. SH+ BMS + RTO 6.3. SMS + BMS + RTO 6.4. A.MD 7. putting everything together 7.1. Confluence 7.2. HTF analysis, LTF Entries 2. Market Structure
 2.1. Market Structure In Bullish Conditions 2.1. Market Structure in Bullish Conditions
 3.1. Liquidity Types
 3.1. Liquidity Types
 3.2. Buy Stops Liquidity (SL1)
 3.3. What to Focus on (For SL1)
 3.4. Sell Stops Liquidity (SL3)
 3.5. What to Focus on (For SL1)
 3.6. Stop Hunt: Manipulation For Liquidity
 3.7. High Impact News Events
 4.0 arder Blocks
 4.2. Bearish Order Block

8. Marked Up Charts

디

SCRIBD + 🙀 slideshare Millions of books, documents and more, ad-free.





SCRIBD + 🙀 slideshare Millions of books, documents and more, ad-free.



ជ

SCRIBD + 🙀 slideshare

Millions of books, documents and more, ad-free.

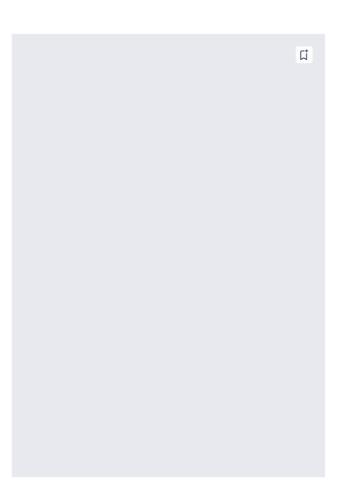


ជ

S SCRIBD + Sideshare Millions of books, documents and more, ad-free.







SCRIBD + 🙀 slideshare


Millions of books, documents and more, ad-free.

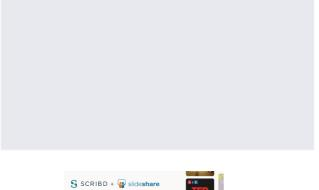


다

SCRIBD + Sideshare Millions of books, documents and more, ad-free.

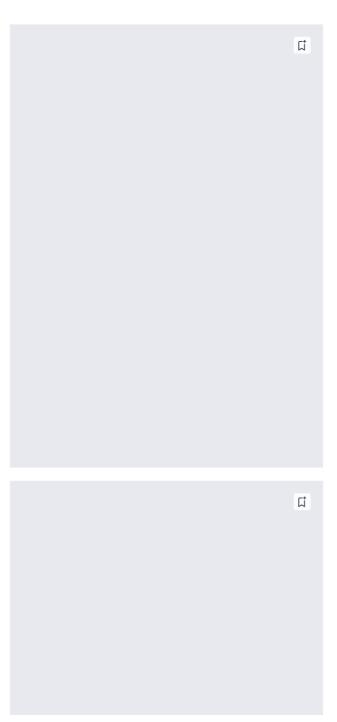







Millions of books, documents and more, ad-free.



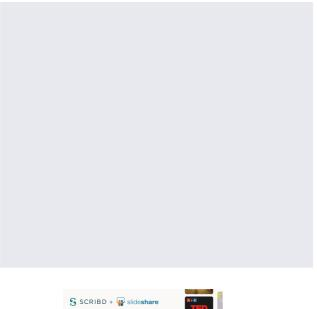




SCRIBD + 🐺 slideshare Millions of books, documents and more, ad-free.



다



S SCRIBD + Sideshare Millions of books, documents and more, ad-free.

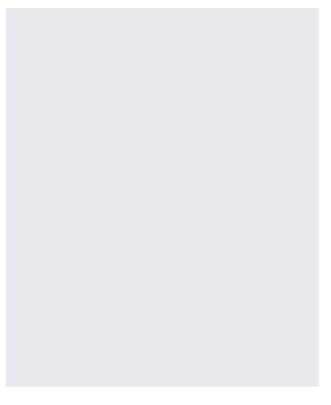


ಧ

디








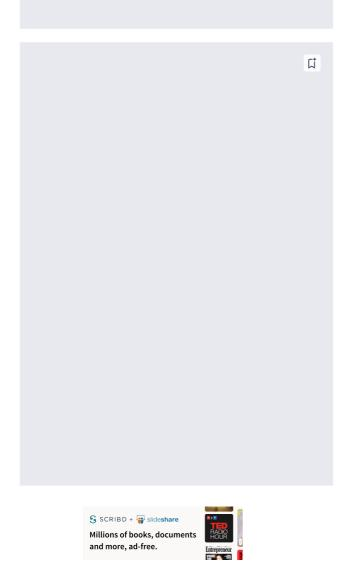
S SCRIBD + Slideshare Millions of books, documents and more, ad-free.















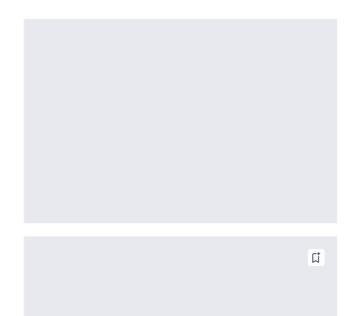
S SCRIBD + P slideshare Millions of books, documents and more, ad-free.





SCRIBD + 🔛 slideshare Millions of books, documents and more, ad-free.





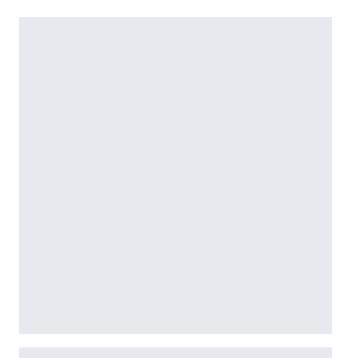
SCRIBD + 🕁 slideshare Millions of books, documents and more, ad-free.





SCRIBD + 🙀 slideshare Millions of books, documents and more, ad-free.






SCRIBD + 😝 slideshare

Millions of books, documents and more, ad-free.





S SCRIBD + Slideshare Millions of books, documents and more, ad-free.




다

SCRIBD + 🙀 slideshare

Millions of books, documents and more, ad-free.






S SCRIBD + P slideshare Millions of books, documents and more, ad-free.






ſ










SCRIBD + Sideshare Millions of books, documents and more, ad-free.



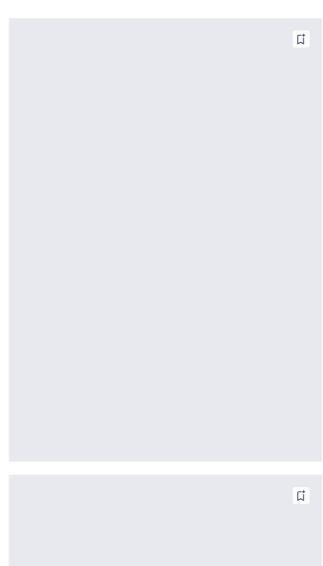


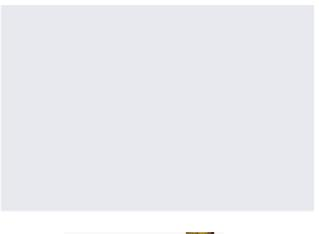
다



Millions of books, documents and more, ad-free.







SCRIBD + 🙀 slideshare Millions of books, documents and more, ad-free.



ಧ




S SCRIBD + Sideshare Millions of books, documents and more, ad-free.



ជ


Ĺ



SCRIBD + 🙀 slideshare

Millions of books, documents and more, ad-free.





S SCRIBD + Sideshare Millions of books, documents and more, ad-free.












S SCRIBD + Sideshare Millions of books, documents and more, ad-free.






SCRIBD + 🕁 slideshare
Millions of books, documents

and more, ad-free.




다



SCRIBD + 🐺 slideshare Millions of books, documents and more, ad-free.

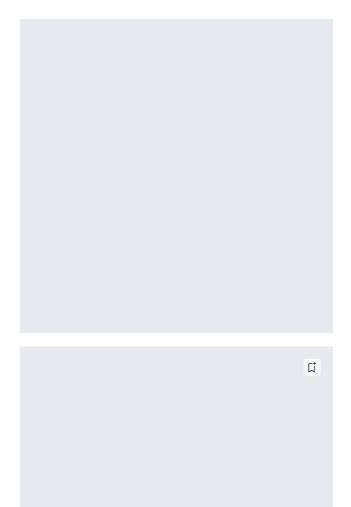


۵ ۲



S SCRIBD + Slideshare Millions of books, documents and more, ad-free.






SCRIBD + 🙀 slideshare Millions of books, documents

and more, ad-free.





다

SCRIBD + 🙀 slideshare Millions of books, documents and more, ad-free.




ជ

SCRIBD + 🙀 slideshare

Millions of books, documents and more, ad-free.



L



ಧ

SCRIBD + 🙀 slideshare Millions of books, documents and more, ad-free.



다

디



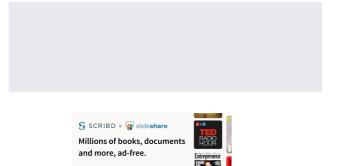


S SCRIBD + Sideshare Millions of books, documents and more, ad-free.

Entrepreneur

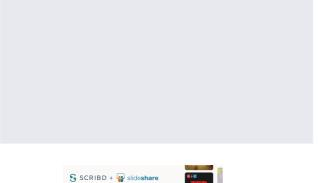
ಧ

다




ಧ


다



Millions of books, documents and more, ad-free.








 SCRIBD + Sideshare

 Millions of books, documents

 and more, ad-free.
 and more, ad-free.



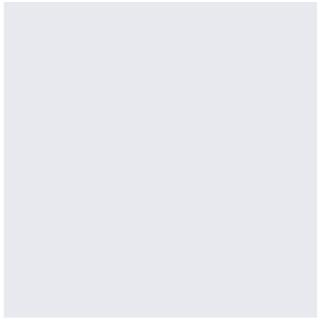
ជ



SCRIBD + 🕁 slideshare Millions of books, documents and more, ad-free.




ជ



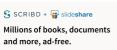
S SCRIBD + Sideshare Millions of books, documents and more, ad-free.





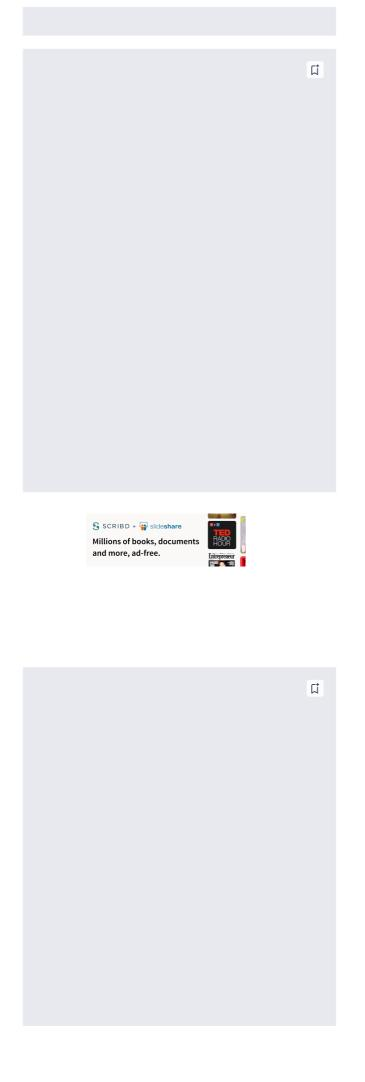
S SCRIBD + Sideshare Millions of books, documents and more, ad-free.








ಧ

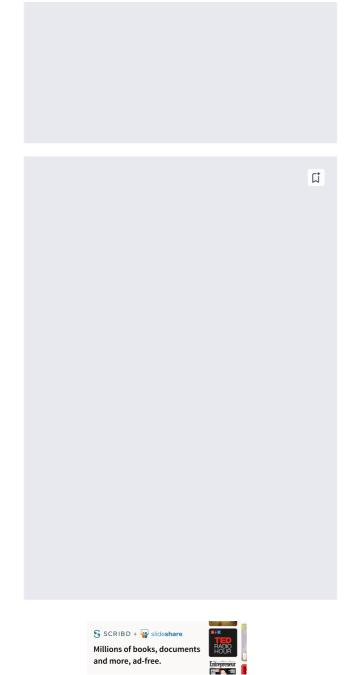


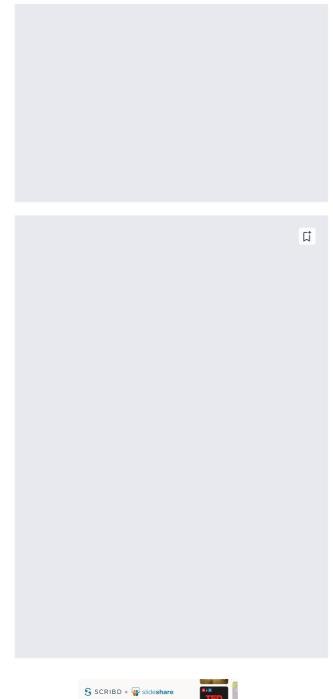


S SCRIBD + 🙀 slideshare Millions of books, documents and more, ad-free.



다






Millions of books, documents and more, ad-free.



Entrepreneur

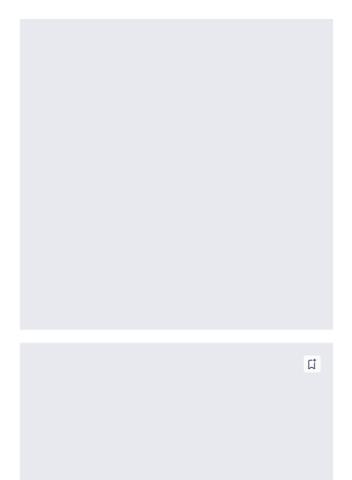


다

SCRIBD + 🙀 slideshare


Millions of books, documents and more, ad-free.











۲Ì

S SCRIBD + Sideshare Millions of books, documents and more, ad-free.






SCRIBD + 🙀 slideshare

Millions of books, documents and more, ad-free.



М




ಧ

다

S SCRIBD + Sideshare Millions of books, documents and more, ad-free.






디

100/100/1

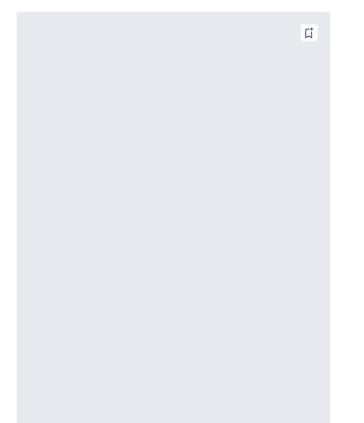


ar 🛛



SCRIBD + 🕁 slideshare Millions of books, documents and more, ad-free.





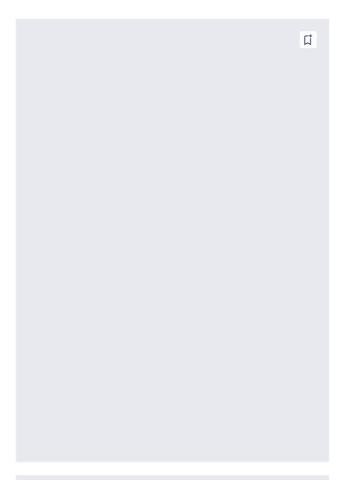
S SCRIBD + Sideshare Millions of books, documents and more, ad-free.




ಧ

SCRIBD + Slideshare Millions of books, documents and more, ad-free.





다




S SCRIBD + Slideshare Millions of books, documents and more, ad-free.



ಧ

디

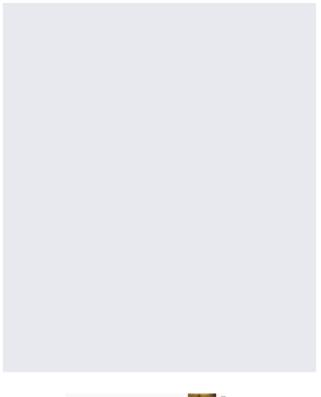




S SCRIBD + Sideshare Millions of books, documents and more, ad-free.

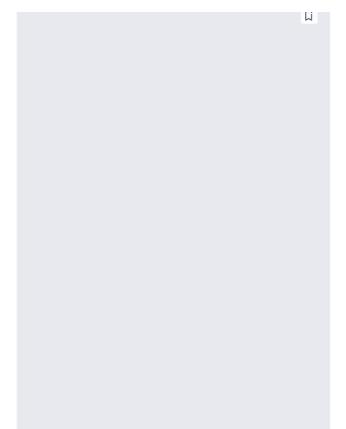


ಧ



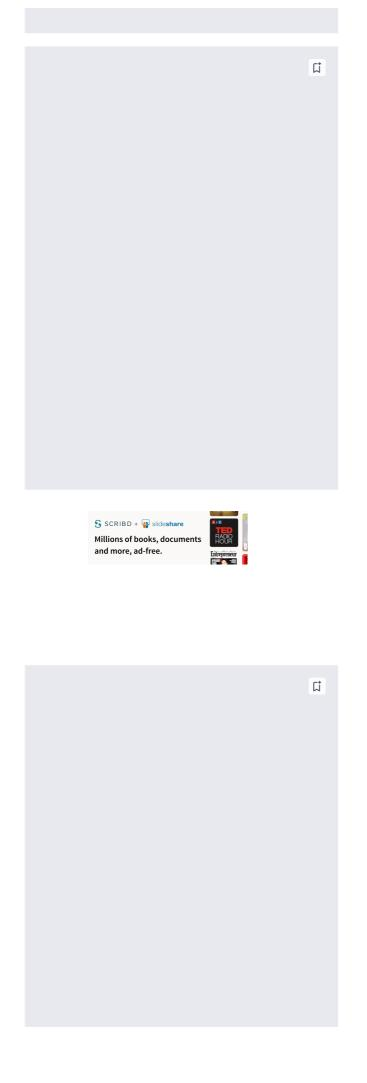
S SCRIBD + 🖶 slideshare Millions of books, documents and more, ad-free.






SCRIBD + Sideshare Millions of books, documents and more, ad-free.








SCRIBD + Pslideshare Millions of books, documents and more, ad-free.



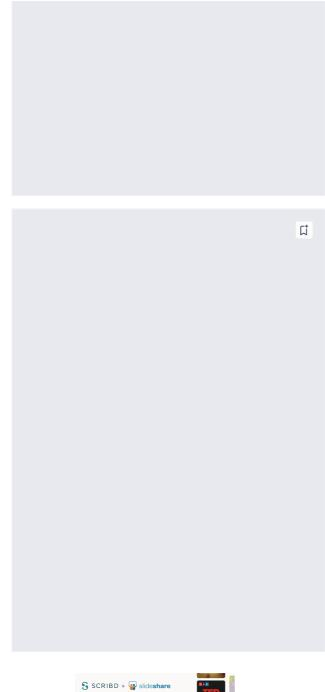
ជ



S SCRIBD + Slideshare Millions of books, documents and more, ad-free.




ជ



ScribD + Slideshare Millions of books, documents and more, ad-free.



ជ




ಧ

S SCRIBD + Sideshare Millions of books, documents and more, ad-free.




ಧ









۲Ì

S SCRIBD + Slideshare Millions of books, documents and more, ad-free.





 \sim

SCRIBD + Sideshare Millions of books, documents and more, ad-free.



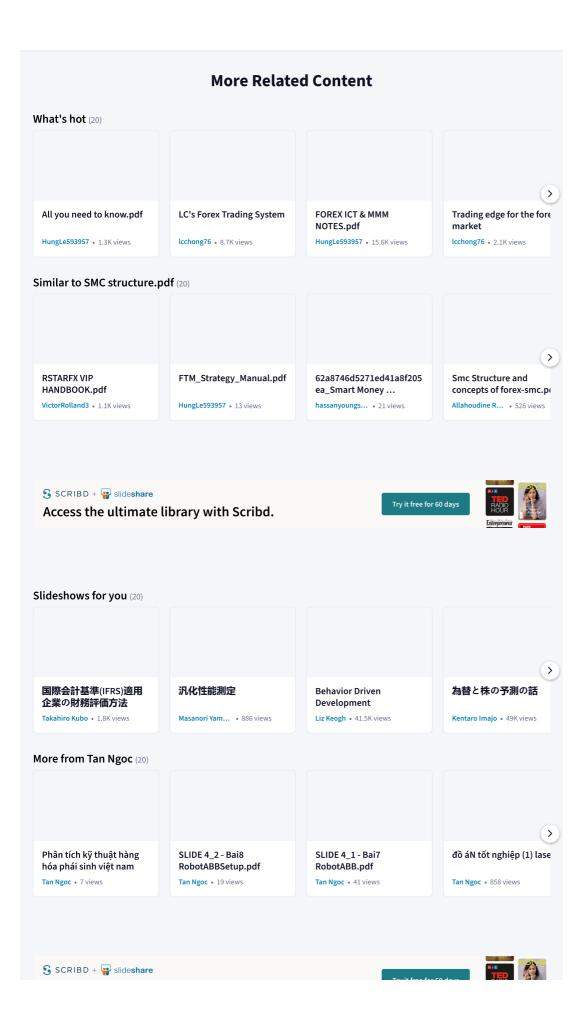


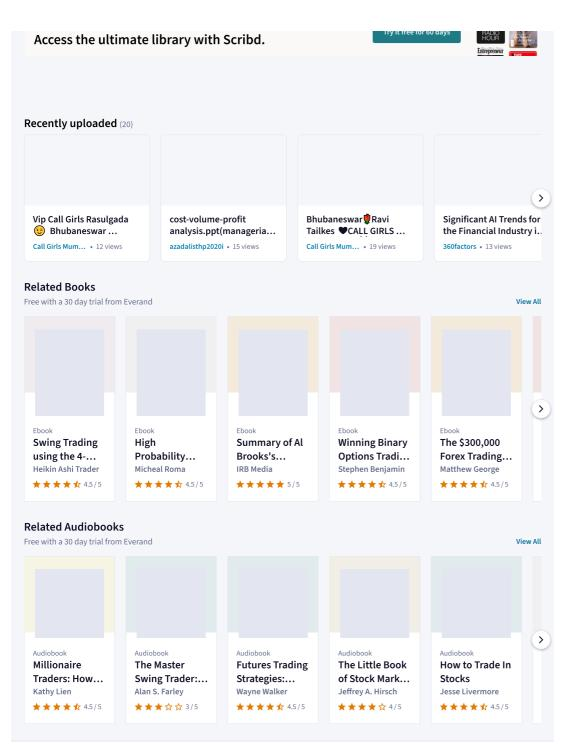
ಧ

SCRIBD + 😝 slideshare



Millions of books, documents and more, ad-free.





SMC structure.pdf

1. MARKET STRUCTURE AND POWERFUL SETUPS FOREX MARKET PRICE ACTION WADE_FX_SETUPS

2. CONTENT 1.The Basics 5. Daily Range Price Action 1.1. Expansion And Retracement 5.1. Sessions 1.2. Fibonacci Retracement 5.2. Asian Session 1.3. Break In Market Structure 5.3. London Session 1.4. Range High and Range Low 5.4. New York Session 1.5. Failure Swing (SMS) 5.5. Accumulation, Manipulation And Distribution 2. Market Structure 6. Powerful Setups 2.1. Market Structure In Bullish Conditions 6.1. Turtle Soup 3. Liquidity 6.2. SH + BMS + RTO 3.1. Liquidity Types 6.3. SMS + BMS + RTO 3.2. Buy Stops Liquidity (BSL) 6.4. A.M.D 3.3. What to Focus on (For BSL) 7. putting everything together 3.4. Sell Stops Liquidity (SSL) 7.1. Confluence 3.5. What to Focus on (For SSL) 7.2. HTF analysis, LTF Entries 3.6. Stop Hunt: Manipulation For Liquidity 3.7. High Impact News Events 4. Order Blocks 8. Marked Up Charts 4.1. Bullish Order Block 4.2. Bearish Order Block

3. CHAPTER 1: THE BASICS

4. THE BASICS 1. 1.1. EXPANSION AND RETRACEMENT Expansion => occurs when there is an impulse movement towards a direction. Retracement => is the correction

movement after an impulse movement.

5. E E E R R E E E R R UPTREND DOWNTREND E- Expansion R- Retracement

6. EXPANSION AND RETRACEMENT

7. 1.2. FIBBONACCI RETRACEMENT USED TO DETERMINE THE END OF THE RETRACTION MOVEMENT, USUALLY THE PRICE RETRACTS TO 50% OR UNTIL OTE (0.62, 0.705, 0.79) BEFORE ANOTHER IMPULSE MOVEMENT OCCURS.

8. FIBBONACCI RETRACEMENT E- Expansion R- Retracement

9. 1.3. BMS - BREAK IN MARKET STRUCTURE BMS occurs when the price closes above / below a swing high/low, generally, every trader should trade in the direction of the Higher Time Frame BMS. NOTES: AFTER BMS ALWAYS WAIT FOR RETRACEMENT.

10. OTE OTE A to B- Downtrend B to C- Uptrend BMS - Break In Market Structure OTE OTE OTE

11. 1.4. Range High and Range Low After the BMS there will always be the formation of a new consolidation, that is called RH and RL. NOTES: => Trade in the direction of

the BMS => After BMS Wait for retracement to 50% OR OTE of Fibonacci levels.

12. BMS RL RH OTE [Low Risk Buy] BMS RH RL BULLISH BEARISH OTE [Low Risk Sell]

13. Range High and Range Low RH- Range High RL- Range Low

14. 1.5. FAILURE SWING (SMS) When there is an uptrend market and the price fails to break the last top (Swing High) and breaks the previous bottom (Swing Low), an SMS is considered to have occurred (vice versa for Bearish).

15. SMS BMS BULLISH BEARISH BMS BMS FAILURE SWING (SMS)

16. Bullish Bearish BMS BMS BMS FAILURE SWING (SMS)

17. Chapter 2: MARKET STRUCTURE

18. 2. MARKET STRUCTURE The price can simply be found in one of the 3 phases below: 1.In a CONSOLIDATION 2.In an UPTREND 3.In a DOWNTREND

19. 2.1. Market Structure In Bullish Conditions The bullish market is characterized by making Higher Highs and Higher Lows, but this characterization is not enough, it is necessary to say that bullish markets are always breaking swing Highs and respecting swing lows. [VICE VERSA FOR BEARISH CONDITION]

20. The fact that the price has broken a swing high, indicates that higher prices should be expected, so it is negotiated in the trend in which the market structure was broken

21. BMS BMS BMS NOTES: => The Price is breaking the highs only => After BMS the price Retract to 50%/OTE of Fibbo Levels. OTE OTE[LRB] 2.1. Market Structure In Bullish Conditions [VICE VERSA FOR BEARISH CONDITIONS] LRB- Low Risk Buy

22. 2.1. Market Structure In Bullish Conditions [VICE VERSA FOR BEARISH CONDITIONS] [LRB] [LRB] LRB- Low Risk Buy

23. BMS BMS BMS BMS OTE BMS OTE OTE OTE BMS "Trade In Direction Of BMS" MARKET STRUCTURE

24. Chapter 3: LIQUIDITY

25. 3. LIOUIDITY The FOREX market is a zero sum game, which means that for a trader/institution to buy/sell 1 currency pair it's necessary that there is another

trader/institution with an opposite position. If Smart Money (Banks) want to buy a currency pair they will need sellers in the market, the existing facility to place these positions In the market is called LIQUIDITY.

26. The Liquidity is defined by Stop losses, where the Stop losses exist is where the liquidity also exists. Smart Money need to activate the stop losses of existing orders in the market so that they can place their positions in the market.

27. The banks manipulate the price because of liquidity, but why? banks negotiate large trading volumes and sometimes find it difficult to find the other side of their trades, so they manipulate the price so that they can have their positions in the market.

28. 3.1. LIQUIDITY TYPES Buy Stops Liquidity (BSL) Sell Stops Liquidity (SSL) In the FOREX market there are two types of liquidity, which are: 1.2.

29. 3.2. Buy Stops Liquidity (BSL) The BSL is originated by Stop Losses of sell orders, after the BSL is taken, the market reverses to the downside, because banks use the

BSL to place sell orders in the market.

30. 3.3. What to focus on (for BSL) PMH - Previous Month High PWH - Previous Week High PDH - Previous Day High HOD - High Of Day OLD HIGH - Swing High EQUAL HIGHS = Retail Resistance

31. X- PMH, PWH, PDH, HOD, OLD HIGH. X BSL TAKEN X EQUAL HIGHS BSL TAKEN

32. PMH - PREVIOUS MONTH HIGH

33. PWH - PREVIOUS WEEK HIGH

34. PDH - PREVIOUS DAY HIGH

35. HOD - HIGH OF DAY

36. EOUAL HIGHS = Retail Resistance

37. 3.4. Sell Stops Liquidity (SSL) The SSL is originated by Stop Losses of Buy orders, after the SSL is taken, the market reverses to the Upside, because banks use the SSL to place Buy orders in the market.

38. 3.5. What to focus on (for SSL) PML - Previous Month Low PWL - Previous Week Low PDL - Previous Day Low OD - Low Of Day OLD LOW - Swing Low EQUAL LOWS = Retail Support

39. X- PML, PWL, PDL, LOD, OLD LOW. X X SSL TAKEN EQUAL LOWS SSL TAKEN

40. PML - PREVIOUS MONTH LOW

41. PDL - PREVIOUS DAY LOW

42. LOD - LOW OF DAY

43. OLD LOW - SWING LOW

44. EQUAL LOWS = Retail Support

45. When BSL is taken, the market reverses to the downside. When SSL is taken, the market reverses to the upside.

46. SH is a movement used to neutralize liquidity (stop losses). It's a false breakout above / below the zone where there is LIQUIDITY. THE MARKET MARKERS (BANKS)

USUALLY USE HIGH IMPACT NEWS TO TAKE LIQUIDITY. 3.6. Stop Hunt: Manipulation For Liquidity

47. Stop Hunt: Manipulation For Liquidity SH- Stop Hunt

48. Stop Hunt: Manipulation For Liquidity SH- Stop Hunt 49. High Impact News Events The High Impact News Events are used to hunt liquidity in the market, always pay attention to the news calendar, to know the pairs that will

move, generally, pairs with many news forecasts("High Impact"), those pairs are going to move (trending) during the day or week. 50. Chapter 4: ORDER BLOCKS

51. 4. ORDER BLOCKS [OB] Bullish Order Blocks Bearish Order Blocks Order Blocks are candles where Market Makers (Banks) have placed their positions, generally, the

market returns to those candles and they are never violated ("if they are really OB's") There're 2 types of Order Blocks: 1. 2. 52. 4.1. BULLISH ORDER BLOCK The Bullish Order Block is the last bearish candle before the bullish movement, that Break The Market Structure Higher. Represents a high

possibility of holding the price, when the price returns to it.

53. The Bearish Candle Before The Bullish Movement, that BMS Higher Buy Entry BULLISH ORDER BLOCK BMS SL below the OB

54. BULLISH ORDER BLOCK

55. 4.2. BEARISH ORDER BLOCK The Bearish Order Block is the last bullish candle before the bearish movement, that Break The Market Structure Lower, Represents a high possibility of holding the price, when the price returns to it.

56. The Bullish Candle Before The Bearish Movement, that BMS Lower Sell Entry BEARISH ORDER BLOCK BMS SL above the OB

57. BEARISH ORDER BLOCK

58. = O L H C Chapter 5: DAILY RANGE PRICE ACTION

59. The Daily Range is defined by: Open Price, Low Of Day, High Of Day and Close Price. 5. DAILY RANGE PRICE ACTION = O L H C O- Open Price L- Low Of Day H- High Of Day C- Close Price

60. L H C O L H C O Bullish Day Bearish Day

61. 5.1. SESSIONS Asian Session London Session New York Session The Daily Range is defined by 3 important sessions, which are: 1. 2. 3.

62. 5.2. Asian Session The Asian session is characterized by being a consolidation (of 20 - 40 pips), due to the lack of liquidity in the market. Delimitation: The session starts from 02:00 until 08:00 (UTC +2).

63. ASIAN SESSION

64. ASIAN SESSION

65. 5.2. London Session The London Session is characterized by making the Low Of Day or High Of Day, it can be used to take traders to the opposite side of the true direction of the day (Because Of Liquidity). Delimitation: Not the whole London session need attention, focus on the first 2-3 Hours at the beginning of the session: From 09:00 until 11:00/12:00 UTC(+2).

66. London Open

67. London Open

68. The NY session is characterized by being a retraction after the London Session made the Low/High of the day, sometimes the NY session can make the Low/High of the day. Not the whole NY session need attention, focus on the first 2-3 Hours at the beginning of the session: From 14:00 until 16:00/17:00 UTC(+2) 5.3. New York Session Delimitation:

69. New York Open

70. New York Open

71. New York Open

72. 5.4. Accumulation, Manipulation And Distribution [AMD] Accumulation: The accumulation of positions generally occurs during the Asian session, the accumulation is characterized by being a consolidation (Asian session), but it may not be the Asian session.

73. usually occurs at the opening of the London session (sometimes it can be NY open), this Manipulation consists of taking the price to the opposite side of the true direction of the rest of the day. Distribution: occurs when MMs liquidate (Exit) their positions. Manipulation

74. AMD on the daily Bar A { }M D { A { M } D {

75. Accumulation [Asia Session] London Open / New York Open 1, 2, 1 1 LO/NYO M D A M D DAILY BAR Bullish AMD VICE-VERSA FOR BEARISH

76. Bullish AMD

77. Bearish AMD

78. The Market Makers (Banks) Buy/Sell below/Above the Asian Session/open price (Because Of Liquidity). Asian Session/Open Price: Below: Sell Stops Liquidity [SSL].

Above: Buy Stops Liquidity [BSL].

79. Chapter 6: POWERFUL SETUPS

80. TURTLE SOUP Turtle Soup is the same as Stop Hunt, is a movement used to neutralize liquidity (stop losses). It's a false breakout above / below the zone where there is liquidity.

81. Turtle Soup Short [TSS] Represent a short setup, it's a false break above a zone where Buy Stops Liquidity Exist. Turtle Soup Long [TSL] Represent a long setup, it's a false break Below a zone where Sell Stops Liquidity Exist.

82. How To Trade Turtle Soup The price usually Sweeps 5-20 pips (even more) above or below a point where liquidity Exist, after the price sweep the point, enter a trade against the movement used to Sweep Stops (Liquidity) with Minimum 10 pips SL (In Lower Time Frames). That means: BSL Raid => Turtle Soup Short SSL Raid => Turtle Soup Long

83. X BSL 5-20 pips Sweep Turtle Soup Short SL SELL 10 pips SL (min) X- PDH, HOD, OLD HIGH, EQUAL HIGHS TURTLE SOUP SHORT

84. TURTLE SOUP SHORT

85. X SSL 5-20 pips Sweep Turtle Soup Long BUY SL 10 pips SL (min) X- PDL, LOD, OLD LOW, EQUAL LOWS TURTLE SOUP LONG

86. TURTLE SOUP LONG

87. Stop Hunt, Break In Market Structure and Return To Order Block [SH, BMS, RTO] Where Market Makers (Banks) have taken liquidity (SH), they have placed positions in these areas and generally the price must not exceed these levels.

88. First, occurs the SH, that movement is used by Market Makers to neutralize Liquidity. Second, there's a Break In Market Structure (BMS), Confirming the SH. Third, the price Return To Order Block (RTO). 1. 2. 3. How To Trade SH + BMS + RTO

89. BMS SH X RTO BUY SL Bullish SH + BMS + RTO 1st Target

90. Bullish SH + BMS + RTO x BSL x BSL [1st TARGET]

91. X SH RTO BMS Sell SL 1st Target Bearish SH + BMS + RTO

92. Bearish SH + BMS + RTO 1st Target

93. Failure Swing (SMS), Break In Market Structure and Return To Order Block [SMS + BMS + RTO] When the price fails to break a top or bottom, it shows that the trend is ending and a reversal may occur

ending and a reversal may occur

94. How To Trade SMS + BMS + RTO First, the price fails to break a top or bottons. Second, there's a Break In Market Structure (BMS), Confirming the SMS. Third, the price Return To Order Block (RTO). 1. 2. 3.

95. Bullish SMS + BMS + RTO BMS SMS RTO BUY SL

96. Bullish SMS + BMS + RTO

97. Bearish SMS + BMS + RTO SMS BMS RTO SELL SL

98. Bearish SMS + BMS + RTO

99. Accumulation, Manipulation And Distribution [AMD] How To Trade AMD: - Accumulation: the price will be ranging. - Manipulation: the price will break the range direction to trap traders (Because of Liquidity) - Distribution: the price will go against the Manipulation movement, and here, look to go long/short on: Simple RTOs, SH + BMS + RTO, SMS + BMS + RTO,

100, Accumulation Accumulation Manipulation Distribution Golong on: Simple RTO SH+BMS+RTO SMS+BMS+RTO Bullish AMD VICE-VERSA FOR BEARISH

101. Bullish AMD VICE-VERSA FOR BEARISH

102. Chapter 7: PUTTING EVERYTHING TOGETHER

103. CONFLUENCE Confluence is very important to increase the chances of winning trades, a trader needs to have at least two factors of confluence to open a trade. When the confluence exists, the trader becomes more confident on his negotiations.

104. The Factors Of Confluence Are: Higher Time Frame Analysis; Trade during London Open; Trade during New York Open; Refine Higher Time Frame key levels in Lower Time Frame entries; Combine setups; Trade during High Impact News Events.

105. 7.2. HTF analysis, LTF Entries Refine HTF key levels in LTF entries or setups for confirmation that the HTF analysis will hold the price. HTF Key Levels Are: HTF Order Blocks; HTF Liquidity Pools; HTF Market Structure. Note: It's not mandatory to refine all HTF key levels.

106. Time Frame Setups For Swing Trading HTF: Weekly, Daily, H4. Entries: H1, M30, M15 (Sometimes on H4). For Short Term Trading HTF: Daily, H4, H1 Entries: M30, M15 (Sometimes on H1). For Day Trades and Scalps HTF: H4, H1, M30 Entries: M15, M5, M1 (Sometimes on M30).

107. Swing Trading Example HTF Setup: Turtle Soup Long. Weekly Time Frame

108. Swing Trading Example LTF Setup: SH + BMS + RTO. H1

109. Swing Trading Example HTF Setup: SH + BMS + RTO Daily Time Frame

110. Swing Trading Example LTF Setup: Turtle Soup And SH + BMS + RTO.

111. Adicionar um título Short Term Trading Example BMS LTF Sell Opportunity HTF Setup: Simple RTO after BMS.

112. Short Term Trading Example LTF Setup: SH + BMS + RTO. Another Confluence: RTO During New York Open.

113. Short Term Trading Example HTF Setup: Simple RTO, After SH.

114. Short Term Trading Example LTF Setup: SH + BMS + RTO inside of 4H RTO.

115. Day Trades and Scalps Highlight: Asian Range (To buy High or Sell Low) "If it's possible". Enter a trade during: London Open New York Open Price retesting HTF Key Levels High Impact News Events.

116. Day Trades and Scalps NYO Setup: SH + BMS + RTO. Confluence: RTO during New York Open.

117. Day Trades and Scalps Setup: Turtle Soup Long and SH + BMS + RTO. Confluence: Turtle Soup and RTO during New York Open.

118. Chapter 8: MARKED UP CHARTS

119. BUY SL PWL Taken Out = SH LTF Setup: SH + BMS + RTO EUR/USD

120. BMS HTF Setup: Simple RTO ON H4 OB = SHORT SETUP NASDAO

120. BMS HTP Setup. Simple KTO ON 114 OB - SHOK

121. NASDAQ (CON..) H1 Turtle Soup Short + H4 RTO

122. NASDAQ (CON..) LTF Setup: SH + BMS + RTO inside of H4 OB

123. RTO BMS GBP/CHF HTF Setup: SH + BMS + RTO

124. GBP/CHF (Con..) RTO LTF Setup: SMS + BMS + RTO

125. NASDAQ SH + BMS + RTO NOTE: Trade during London Open, New York Open, High Impact News Events

126. USD/CAD SH + BMS + RTO The H4 RTO Could be refined in LTF entry.

127. EUR/USD PDL Liquidity run = SH = Turtle Soup Long. NOTE: Trade during London Open, New York Open, High Impact News Events.

128. EUR/USD PDH Liquidity run = SH = Turtle Soup Short. NOTE: Trade during London Open, New York Open, High Impact News Events.

129. EUR/USD SH + BMS + RTO. NOTE: Trade during London Open, New York Open, High Impact News Events.

130. EUR/USD x RTO x SH + RTO. NOTE: Trade during London Open, New York Open, High Impact News Events.

131. AUD/USD SH + BMS + RTO. The H4 RTO Could be refined in LTF entry. .

132. Equal Highs Liquidity run = SH = Turtle Soup Short. NOTE: Trade during London Open, New York Open, High Impact News Events. NASDAQ

133. NASDAQ SH + BMS + RTO. NOTE: Trade during London Open, New York Open, High Impact News Events.

134. SH + BMS + RTO. NOTE: Trade during London Open, New York Open, High Impact News Events. EUR/USD BUY SL

135. GBP/USD Equal Lows Liquidity run = SH = Turtle Soup Long. NOTE: Trade during London Open, New York Open, High Impact News Events.

136. AUD/USD SH + BMS + RTO. The H4 RTO Could be refined in LTF entry

137. GBP/USD Bullish Market Structure Confluence: SH + BMS + RTO AND SMS + BMS + RTO.

138. GBP/USD A M D Bullish AMD with a RTO during the Distribution Phase. NOTE: Trade during London Open, New York Open, High Impact News Events.

139. PDL Liquidity run = SH = Turtle Soup Long. NOTE: Trade during London Open, New York Open, High Impact News Events. GBP/USD

140. LTF Setup: SMS + BMS + RTO Below PDL. NOTE: Trade during London Open, New York Open, High Impact News Events. GBP/USD

141. X PDL GBP/USD Accumulation, Manipulation and Distribution | PDH Liquidity Run Confluence: London Open.

142. GBP/USD Accumulation, Manipulation and Distribution. Confluence: London Open

143. Turtle Soup Long and Bullish Market Structure LTF Buy opportunities on HTF OTE GBP/USD

144. SH + BMS + RTO Confluence: RTO during London Open. EUR/USD SELL SL

145. EUR/USD SH + BMS + RTO NOTE: The H4 RTO Could be refined in LTF entry.

146. EUR/USD SH + BMS + RTO NOTE: The H4 RTO Could be refined in LTF entry. RTO

147. SH + BMS + RTO. NOTE: Trade during London Open, New York Open, High Impact News Events. EUR/USD BUY SL

148. GBP/USD SH Equal Highs After SH, Buy opportunities available on every RTO. NOTE: Trade during London Open, New York Open, High Impact News Events.

149. GBP/USD SH + BMS + RTO combined with AMD. NOTE: Trade during London Open, New York Open, High Impact News Events

150. GBP/USD PDL Liquidity run = SH = Turtle Soup Long. NOTE: Trade during London Open, New York Open, High Impact News Events.

151. GBP/USD PDL Liquidity run = SH, After SH, Buy every OB in LTF. NOTE: Trade during London Open, New York Open, High Impact News Events.
152. EUR/USD The Market Hardly reverses without taking Liquidity! After HTF SH look for LTF entry setups.
153. Thank You For Reading WADE_FX_SETUPS Written By: WADE_FX_SETUPS Twitter: https://twitter.com/wadefxsetups Instagram: https://www.instagram.com/wade_fx_setups/ Telegram Channel: https://t.me/wadefxsetups

About Do not sel	Support l or share my p	Terms ersonal info	Privacy rmation	Copyright Everand	Cookie Preferences	English 🔻
© 2024 Sli	deShare from So	cribd				ຌ ୬